# Risk Communication on Social Media to Spanish-Speaking Populations

### Jared Stewart, University of Utah, jstewartrome@gmail.com

Research Mentor: Dr. Peter Howe, Utah State University; Yajie Li, Utah State University

#### **Background and Goals**

- Climate change will increase the severity and frequency of life threatening weather related events in coming years.
- High levels of diversity and growing minority populations complicate efforts to communicate high risk situations successfully.
- Effective risk communication to minority groups is crucial in the development of safe and resilient communities.
- National Weather Service (NWS) Twitter feeds have accessible and representative data on current communication methods.
- The purpose of this study was to determine if NWS Weather Forecasting Offices (WFOs) in areas with high Hispanic populations are meeting the risk communication needs the Spanish-speaking populations that they serve.

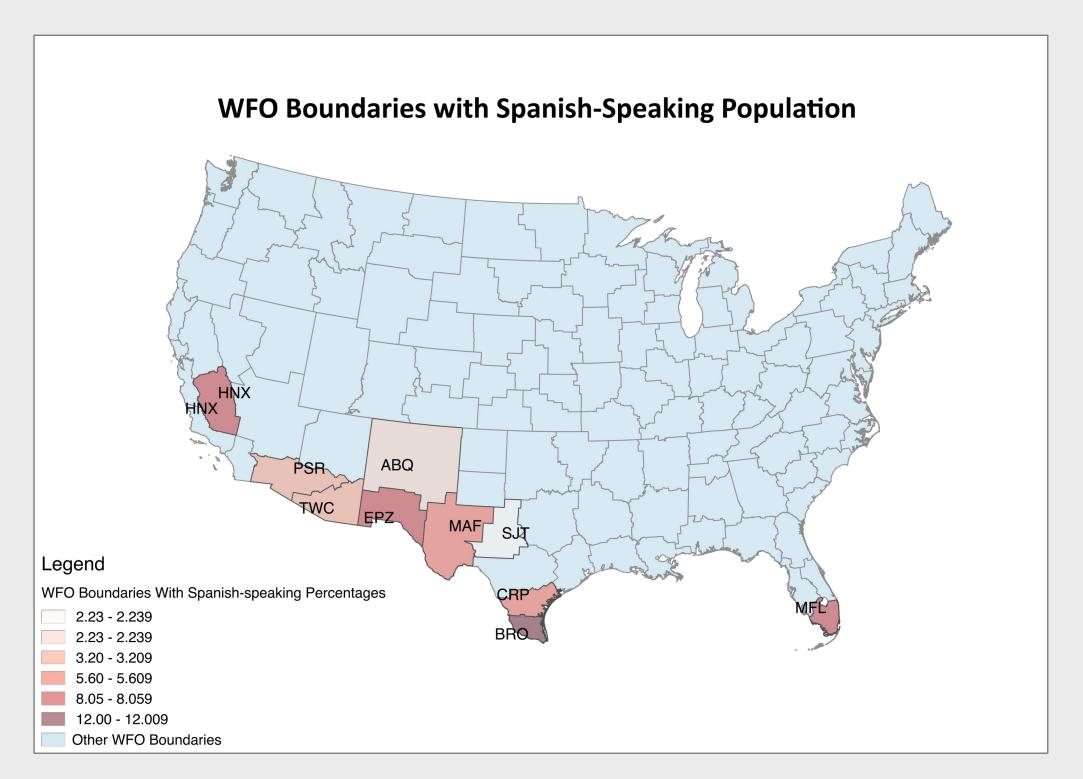
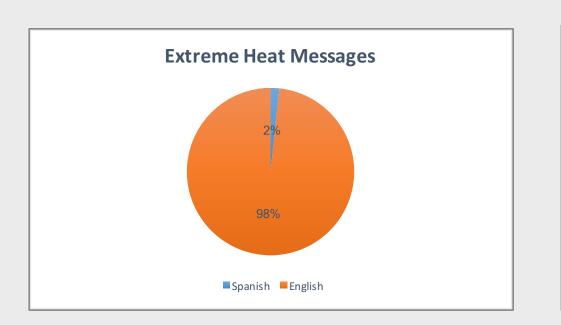
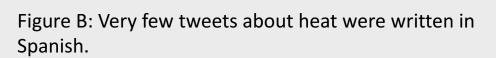


Figure A: Map of WFO boundaries with the sampled boundaries shaded by the Spanish-speaking percentage.





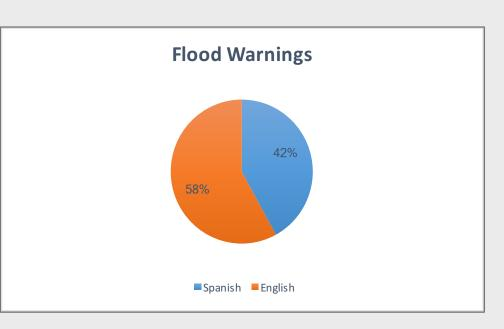


Figure C: Flood warnings were tweeted frequently in Spanish and English.

#### **Research Methods**

- Gathered Twitter data from 10 local NWS offices. A total of 3200 historic tweets can be obtained from any public feed upon request.
- Selected only WFOs which met a minimum criteria of 25 percent Hispanic population and had accessible data reaching back to June, July, and August of 2016.
- Filtered the tweets to show only those containing the English and Spanish words "heat" ("calor") and "warning" ("aviso").
- Analyzed 1,200 individual tweets and recorded the presence of variables including which language was used, which specific warnings types were issued by the WFO, and any heat illnesses that were mentioned.
- A second person analyzed 10 percent of the tweets to insure reliability.
- Many NWS tweets suggest that readers take specific actions, such as "drink lots of water" or "never leave a child unattended in the car".



Figure D: Shows an automated flood warning tweet in Spanish.

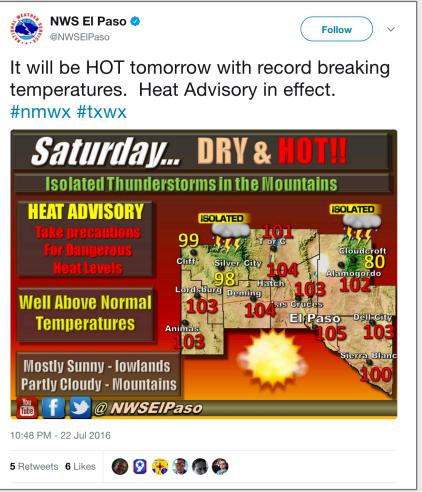


Figure E: This format is typical for tweets related to heat.

| NWS Brow<br>@NWSBrowns                     |   |  | Follow   |
|--|---|--|--|
| Stay hydrate<br>to overheat.<br>unattended | Also, neve  | er leave a p   |  |
| EXHAUSTION OR                              | STROKE  Throbbing headache                                  | Mareos — Sudor excesivo | Dolor de cabeza Piel no sudorosa   |
| Excessive sweating  Cool, pale,            | No sweating  Body temperature above 103*                    | Piel pegajosa,<br>fresca y pálida  | Temperatura corporal por encima de 103* Piel callente, roja,   |
| Nausea or vomiting Rapid, weak pulse       | Red, hot, dry skin  Nausea or vomiting  Rapid, strong pulse | Náuseas y vómitos  Latidos del corazón rápidos y débiles   | Náuseas y vómitos  Latidos del corazón rápidos y fuertes   |
| Muscle cramps — /                          | ———— May lose consciousness                                 | Descanse en un lugar fresco y sombreado  | Perdida del conocimiento Conoci |
| Get to a cooler, air conditioned place     | CALL 9-1-1  | Tome mucha agua y otros<br>líquidos  | Tome acción inmediatamente para<br>enfrias su temporatura corporal   |
| 22 Retweets 17 Likes                       |   | **************************************   |  |
|  | ♡ 17 🖂  |  |  |

Figure F: This tweet about heat illnesses is one of few that is consistently tweeted in both Spanish and English.

|                     |           |            | Spanish and English. |                |                  |  |
|---------------------|-----------|------------|----------------------|----------------|------------------|--|
| WFO                 | Followers | Population | Hispanic %           | Spanish only % | Spanish Tweets % |  |
| Albuquerque (ABQ)   | 11,003    | 1,610,880  | 41.20%               | 3.20%          | 32.12%           |  |
| Brownsville (BRO)   | 7,599     | 1,349,147  | 81.69%               | 18.24%         | 12.82%           |  |
| Corpus Cristi (CRP) | 12,435    | 969,693    | 62.45%               | 8.05%          | 13.94%           |  |
| El Paso (EPZ)       | 8,232     | 1,183,872  | 68.14%               | 12.00%         | 26.11%           |  |
| Hanford (HNX)       | 12,947    | 2,889,416  | 47.70%               | 9.81%          | 1.04%            |  |
| Miami (MFL)         | 25,222    | 6,329,627  | 39.12%               | 10.47%         | 8.82%            |  |
| Midland (MAF)       | 5,992     | 626,144    | 44.88%               | 6.32%          | 0.00%            |  |
| Phoenix (PSR)       | 19,742    | 6,488,411  | 34.08%               | 5.60%          | 0.88%            |  |
| San Angelo (SJT)    | 15,348    | 415,587    | 26.17%               | 2.23%          | 0.00%            |  |
| Tucson (TWC)        | 9,913     | 1,416,573  | 33.08%               | 3.62%          | 7.94%            |  |

Figure G: Table listing each WFO, followers on Twitter, Hispanic demographic within the boundaries, and the percentage of tweets that were communicated in Spanish.

## Findings

- Some offices automate certain warning types. Flash flood warnings and severe thunderstorm warnings were the main type frequently automated.
- Automated messages were successfully communicated in both Spanish and English.
- 5 of 10 WFOs communicated hazardous flood warnings effectively in Spanish.
- 4 of 10 WFOs effectively communicated extreme storm warnings (wind/thunderstorm/tornado warnings) in Spanish.
- 0 of 10 WFOs communicated extreme heat warnings, marine safety warnings, and fire warnings in Spanish.
- Automation of tweets largely determined the quantity of Spanish language Tweets.

